

Hello Parents,

Our district is using Securly to keep students safe on their school-issued devices. As part of our commitment to your child's safety we're giving you access to the free Securly Home app.

Download the Securly Home app on or after (enter date here)

Get started:



Download the

Securly Home App

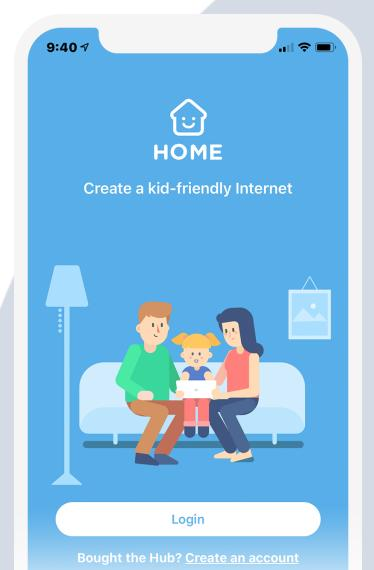
View your child's real-time activity feed, right from the palm of your hand.

Add your school logo here

With the Securly Home app, you'll have a real-time view of your child's activity on their school device. You'll also get weekly emails from Securly with a snapshot report of that week's activity.







Parent Login mitchell@securly.com Get instant access or Use your password

2

Open the app and tap the **Login button**

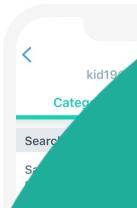
Enter the email address you have registered with your child's school and tap the "Get instant access" button.

Check your email from your phone, click on the link, and that's it! Your account is ready to go.



Your home, your rules.

Create your own rules for when your child's school device comes home.



Get to know your Securly Home app

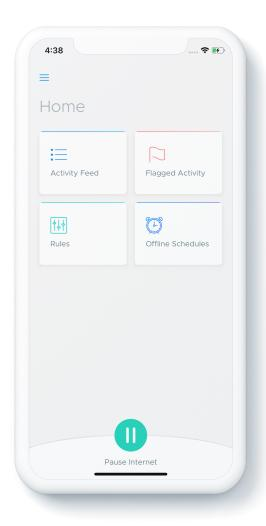
Navigate and explore different insights into your child's online activity

Activity feed

Get a real-time view of your child's online activity.

Rules

Block specific categories like social media and gaming on your child's school device when it's at home.



Flagged activities

The Securly Home app will notify you of any flagged activities pointing to self-harm or bullying related to your child.

Offline schedules

Set offline schedules for your child's internet like dinner and bedtime and Securly Home does the rest.

Pause internet

Turn on and off internet access on your child's school device when it is at home.